**16** There are hidden comprises built into fuel and oil additives. But, what would happen if a development team were tasked with creating products that must only use the very best technologies and components regardless of cost? Well, now we have.



# Petrol Power DNA Next Generation Gasoline Fuel Conditioner

Powerful Multiple Active Ingredients and Functions. Compatible with E5, E10, E15 Gasoline fuels, Port Injection, Gasoline Direct Injection (GDI) and Hybrid Engines.





converter.

Governmental legislation has driven an advance in engine and emission control technologies but fuel quality has not kept pace and is left lacking. Sensitive fuel systems combined with an increase in stop/start driving raises the risk of deposits in the fuel system, engine, gasoline particulate filter (GPF/OPF) and catalytic converter (CAT). Such deposits can affect

engine performance, fuel economy and exhaust emissions. Excessive build-up can trigger engine warning lights and restrictive limp-home mode.

Petrol Power DNA delivers a proprietary combination of detergents, lubricant, stabiliser and combustion improvers to turn regular petrol into a premium fuel.

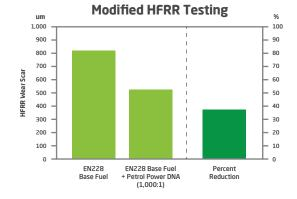


Petrol Power DNA restores available engine power by safely minimising deposits to the fuel system, combustion area, port and GDI inlet valves, gasoline particulate filter, turbo, sensor and catalytic

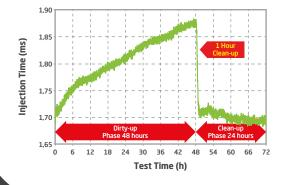


Oilsyn's Orisyn polymeric lubricant and friction modifier ensures the fuel system and upper engine parts remain

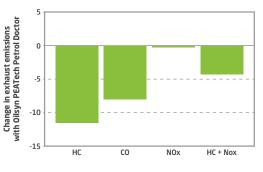
protected during the cleaning process. The lubricant, detergent and fuel advanced stabiliser protects the engine against the adverse effects of bio ethanol content in fuels.







### **Exhaust Emissions Reduction**

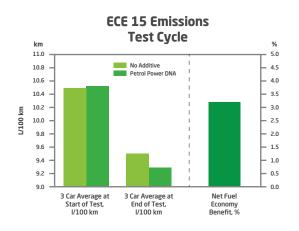


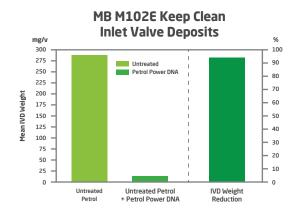
Page 1 of 2





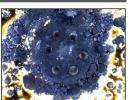
Petrol Power DNA is suitable for all petrol engines running pump specification gasoline including cars, motorcycles, generators and machinery. Petrol Power DNA is suitable for 2-stroke engines with separate oil supplies but not those running premix.





# **Injector Nozzle - Before and After**





## Piston Valve - Before and After



















# **Directions**

Remove seal, pour required amount into fuel tank and then add fuel. Use 1 part Petrol Power DNA to 1,000 parts fuel (1:1,000). 1ml treats 1 litre of fuel. Use continually for best results.

# **Packaging**





100ml, 500ml, 1L, 5L, and 200L Drums.